# Midlothian's profile



We are one of the smallest Local Authority in mainland Scotland but the Fastest Growing.



18% of people are over 65

20% are under 16

Inequalities: Midlothian is made up of 115 (SIMD) data zones,

10 of which fall within the most deprived areas, giving Midlothian a 8.7% local share of data zones within the 20% most deprived areas in Scotland.

Working population (aged 16-64) of 57,100 with 1,700 unemployed

5,900 people furloughed as of March 2021, 2,900 males and 3,000 females

Life expectancy at birth is:



#### **Health Conditions**

The leading cause of death rates for both males and females is **Heart** diseases and dementia.





## Midlothian's growing and ageing population

Data source: Midlothian Council Area Profile (nrsscotland.gov.uk), SIMD - gov.scot, nomis.web.co.uk



## Population rise

The population of Midlothian is projected to increase from 91,340 to 103,945 by 2028. An increase of 13.8%, which compared to a projected increase of 1.8% for Scotland as a whole. Midlothian is projected to have the highest percentage change in population size out of the 32 council areas.



### Increase in households

The number of households in Midlothian is projected to increase from 39,122 to 45,374 by 2028. This is a 16% increase, which compares to a projected increase of 4.9% for Scotland as a whole. Midlothian is projected to have the highest percentage change in household numbers out of the 32 council areas.



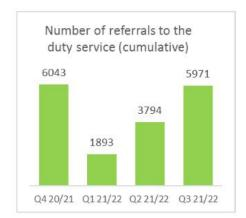
### Increase in over 75s

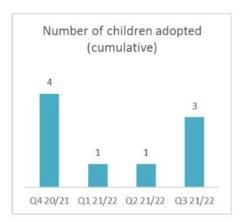
The 75 and over age group is projected to see the largest percentage increase (+40.9%). As people live for longer many more people will be living with frailty and/or dementia and/or multiple health conditions. This will pose challenges for all our health and social care services whilst also changing the face of some of the local communities.

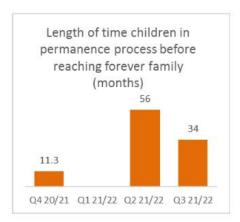
# Q3 21/22 performance report

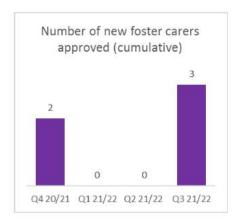
# **Trend Data**





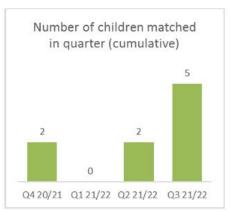


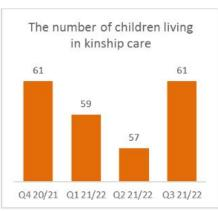


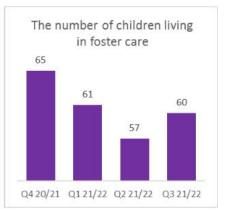


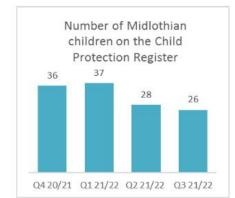


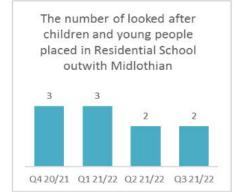


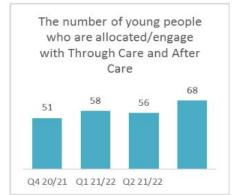








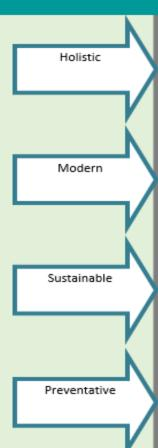








### Team or priority title



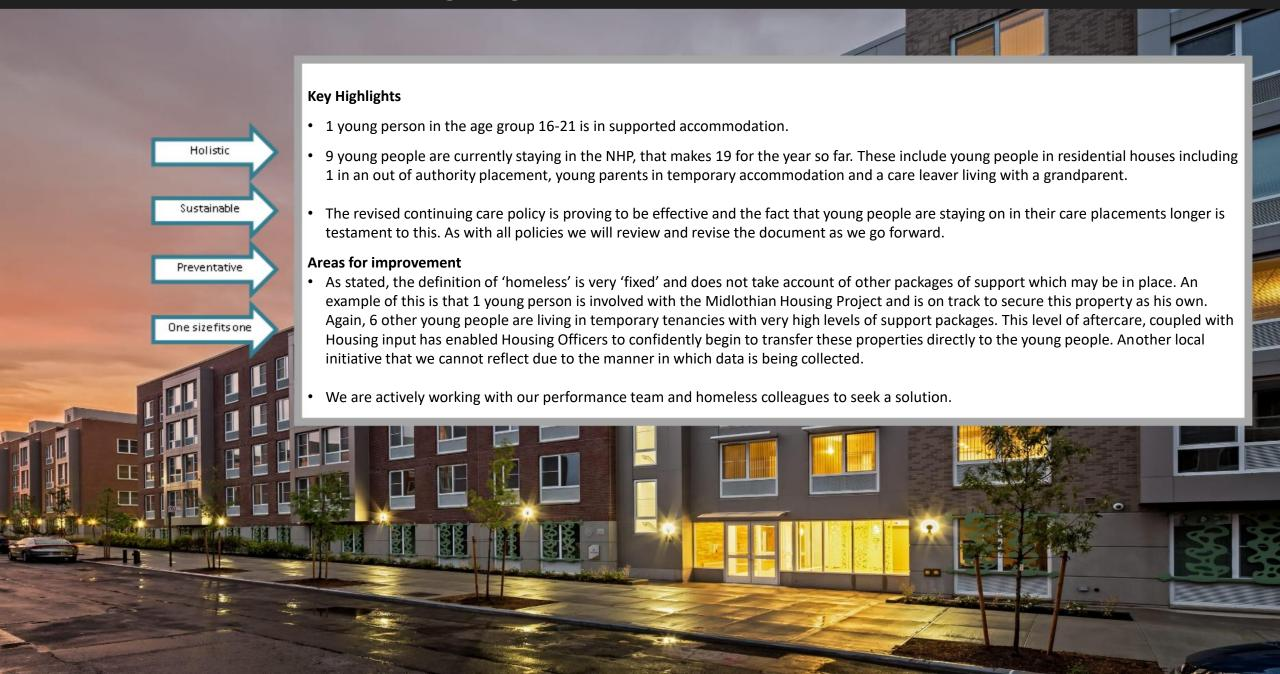
#### **Key Highlights**

- Within children's services Q2 has continued to be impacted by Covid and some restrictions, including the increase in number of staff
  who have had to self-isolate. Staff continue to work on a rota basis within <u>Eskdaill</u> Court until such times that Scottish Government
  guidance allows for a return of all staff.
- There has been a 35% increase in the number of referrals in Q2 in comparison to the same time last year. 20/21 (2761) to 21/22 (3794). Police referrals into the service accounted for 37% of all referrals which is a 6% reduction from last year at this time. 21% of the referrals were for financial assistance a 12% increase from last year. Further work on this area is being undertaken.
- The CLLE service is making good progress in reaching our recovery targets and increasing the number of local people we are supporting to improve their skills for learning, life and work.
- The Equity and Inclusion GIRFEC subgroup is well established and a plan has been approved with key areas of work identified: ASN
  review, attendance and engagement in education; nurture; poverty and attainment and family learning.
- The income maximisation project has demonstrated that this was a successful pilot which shall continue to be a part of children's
  services work going forward. This early intervention approach of supporting families to ensure they access the benefits they are
  entitled to, is a key support in helping families get out of the poverty trap. Covid-19 has impacted hugely on families financial position
  and therefore the need to ensure that we continue to offer this service is required to try and reduce the impact of poverty.

#### Areas for improvement

- Impact of Covid-19: Additional issues around children and young people having access to early mental health support is an area of work being prioritised.
- There are quite a few national drivers which require resources and reconfiguring of services that are on the horizon which shall require extensive consultation and resource such as the National Care Service Consultation.

# Reduce the number of CEYP going into homeless accommodation



# Communities Lifelong Learning and Employability

